# How-To: Register for GroupX classes through the UM Wellness app

PATTI & ALLAN HERBERT WELLNESS CENTER



## **CHOOSE YOUR CENTER:**

PATTI & ALLAN HERBERT WELLNESS CENTER

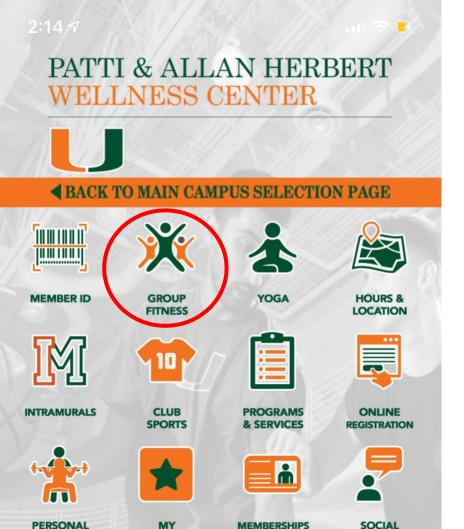






# Step 1:

Open the app and select the Patti & Alan Herbert Wellness Center.



MEDIA

 $\succ$ 

CONTACT

Step 2: Click on the group fitness icon.

Check out our fall GroupX & Yoga schedules

COURT

RESERVATION

**TRAINING** 

RECENT

**NOTIFICATIONS** 

**FAVORITES** 

**CLOSURES &** 

CANCELLATIONS



# Step 3: Select the date and time of the class you wish to register for.

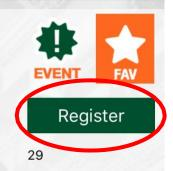
Note: Registration is currently required only for Music Video Cycle and Studio Cycle classes.



# ✓ Back Sunday, September 8, 2019

# **HWC-Studio**

HWC - Cycle Studio 8:30 AM-9:30 AM



Step 4: Click on the register button.

### **Upcoming Times**

### **Today**

5:30 PM - 6:15 PM

Sunday, September 8, 2019

8:30 AM - 9:30 AM

Monday, September 9, 2019

6:30 AM - 7:30 AM

Monday, September 9, 2019

5:30 PM - 6:30 PM

Monday, September 9, 2019

7:15 PM - 8:00 PM

HWC - Cyc...

0 spot(s) available

HWC - Cyc...

29 spot(s) available

HWC - Cyc...

29 spot(s) available

HWC - Cyc...

27 spot(s) available

.....

HWC - Cyc...

29 spot(s) available

Check out our fall GroupX
& Yoga schedules



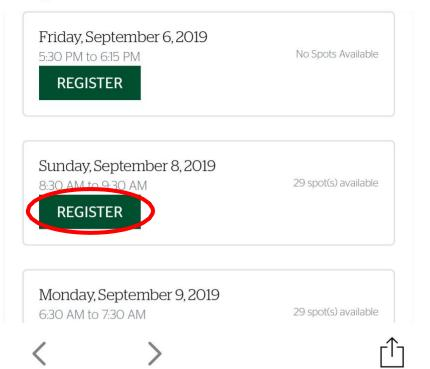
# Program Details



HWC-Studio Cycle: \$0.00


Programs / HWC-Studio Cycle

### Program Instances



Step 5: Confirm the date and time of the class you wish to register for.

Check out our fall GroupX & Yoga schedules



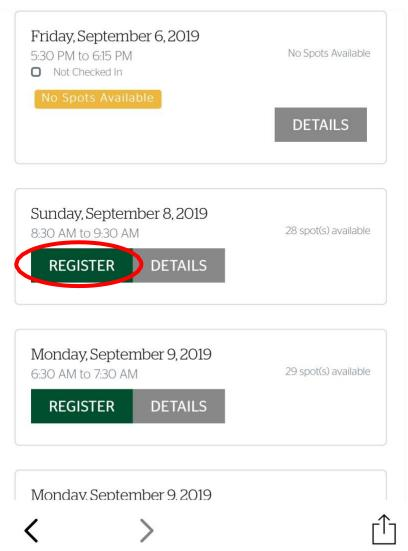
# Step 6:

UM employees and students can log in using their CaneID and password.

All other members can log in using their local credentials.

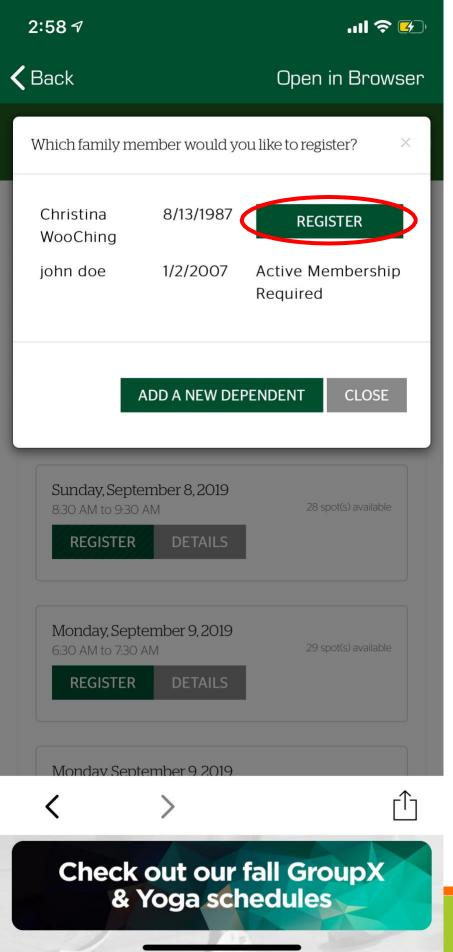


## Program Instances




Step 8: Click on register for the desired class.

Check out our fall GroupX & Yoga schedules



Step 9: Select the account member(s) you wish to register.



Step 10 Click on checkout.

Enter promo code...

**APPLY** 

AM to 9:30 AM

Subtotal: \$0.00

Tax: \$0.00

Total: \$0.00

CONTINUE SHOPPING

CHECKOUT

### Refund Policy

Please contact the Sales/Membership Office at 305-284-5433 (Herbert Wellness Center) or 305-243-7600 (UHealth Fitness and

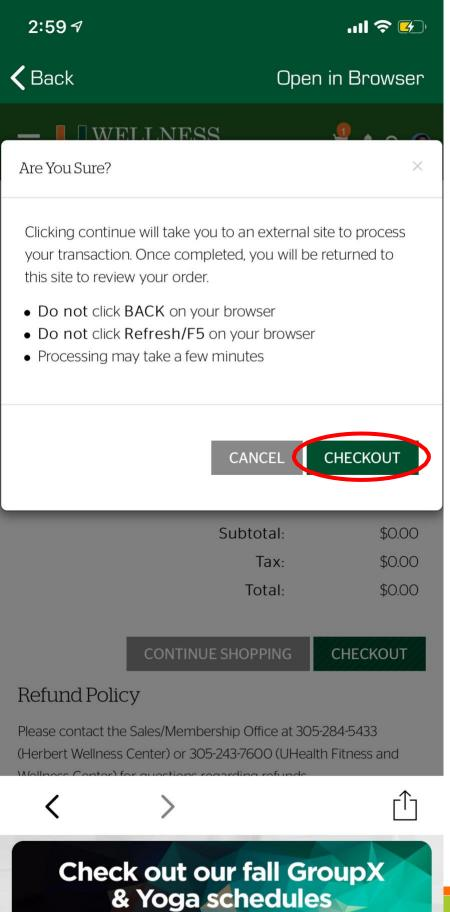
Mollnoce Contar) for auactions regarding refunds







Check out our fall GroupX & Yoga schedules



# Step 11: A window will pop up. Click on checkout to confirm registration.



Your order was processed successfully

Payment was Successful A receipt has been sent to you.

O-142211

┌╲┐

Item	Customer Name	Quantity	Unit Price	Total	
Program: HWC- Studio Cycle Program Instance: Sun, Sep 8 2019 8:30 AM to 9:30 AM		1	\$0.00	\$0.00	<b>L</b> CON

You will receive confirmation that your registration was successful.




# How-To: Cancel GroupX classes through the UM Wellness app

PATTI & ALLAN HERBERT WELLNESS CENTER

# Personal Information 10 **Programs** Registrations Attendance Memberships 0 Lockers 0 Equipment 0 **Bookings** 0 **Facilities** 0 **Guest Passes** 0 Multi-Visit Passes 31 Order History 3 **Towel Services Parking Permits** Invoices 11

Step 1: Click on "My Profile" then click Programs Registrations



Manage Payment Options

### My Program Registrations

Program	Offering	Semesters	Registration Date	St
HWC - (Online) Gutts N Butts	Thu, Feb 11 2021 12:00 PM to 1:00 PM	n/a	Wed, Feb 10 2021 11:24 AM	Pa



### My Program Registrations

3	Semesters	Registration Date	Status				
Э	n/a	Wed, Feb 10 2021 11:24	Paid		:)		
M PM		AM	Details Print				
,b	n/a	Thu, Feb 20 2020 11:32	Cancel Registration				
I to I		AM	Cancel Re	egistration			

Step 2: Scroll to the right of the class you want to cancel. Click the overflow menu (3 dot icon) and click "Cancel Registration."

# X **Confirmation:** Are you sure you want to cancel this registration? If you do, you will be removed from the class and unable to participate. YES, CANCEL REGISTRATION Memberships 0 Lockers 0 Equipment 0 Bookings 0 **Facilities** 0 **Guest Passes** 0 Multi-Visit Passes **Order History**

THE HERBERT WELLNESS CENTER IS NOW OPEN TO STUDENTS ONLY.

**Step 3:** Click "Yes, Cancel Registration"